
# Cube-iT PLUS<sup>™</sup> now available in NEW sizes



In addition to an expanded product offering, you can now **customize your own Cube-iT Plus** to any height, width, and depth configuration to meet your specific equipment storage needs. Contact CPI Technical Support for assistance.

See reverse for details.

### Features at a glance:

TWAcommocom
http://www.TWAcomm.com
Toll Free: (877) 892-2666

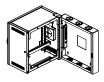
- Now available in 30" depth and 48" height options
- Durable, high-strength steel construction
- Includes one pair of adjustable 19"W rack mounting channels
- Ships fully assembled with mounting hardware



(800) 834-4969

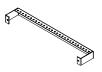
www.chatsworth.com

## CPI's Complete Cube-iT PLUS™ Wall-Mount Solution



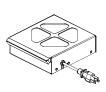
#### NEW! Cube-iT PLUS (featured on front)

- Durable, high strength steel construction provides structural integrity to support and protect equipment
- Hinge design allows for easy mounting and access to the rear of mounted equipment
- · Front door and back panel are keyed alike
- Additional 30" depth and 48" height options for large equipment applications
- Configure your own Cube-iT Plus to fit your specific equipment storage needs.
- · 150lb load bearing capacity



#### Horizontal Wire Management Bar

- · Manufactured from high strength aluminum
- Use behind patch panels to provided horizontal wire management and strain relief for terminated cables
- · Mounts to rear of vertical mounting rails
- · Includes mounting hardware and 12 cable ties



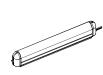
#### Fan Kit

- Draws air into the cabinet, pressurizing the cabinet and forcing warm air out the side vents
- 100 CFM and 38 SIL DB provided in free air at 60Hz on a 115V, 15W, .20A service
- · Mounts to the side of cabinet on existing louver
- Does not require any modification to cabinet
- Includes mounting hardware, air filter, and 4 cable ties



#### **Horizontal Power Strips**

- Six 3-prong 110 outlets
- Features 6' cord and On/Off switch
- · Available with or without surge protection
- · Mounts to the side of cabinet's rear subpanel
- · Includes mounting hardware



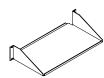
#### Light

- Provides interior light for technicians performing service calls
- 8 Watts of florescent light from 115V, 15W, 15A service
- Mounts to the bottom or top of cabinet body
- · Does not require any modification to cabinet
- Includes mounting hardware and 4 cable ties
- . Only available in white finish



#### 10" Deep Shelf

- Provides 17.25"W x 10"D surface for equipment
- Supports 40 lb
- Mounts flush with front face of mounting rails
- Requires 2 RMU



#### Small Peripheral Shelf

- Provides 17.36"W x 9.8"D surface for equipment
- Supports 50 II
- Projects 9" beyond vertical mounting rails into the depth of the cabinet
- Requires 2 RMU

#### **Cube-iT PLUS**

Part	RMU	Description	Door	Shipping Weight
11890-x24	12	24"W x 24"H x 18"D	Solid Metal	73 lb
11901-x24	12	24"W x 24"H x 18"D	Solid Plexiglass	69 lb
11840-x24	12	24"W x 24"H x 24"D	Solid Metal	82 lb
11900-x24	12	24"W x 24"H x 24"D	Solid Plexiglass	78 lb
11996-x24	12	24"W x 24"H x 30"D	Solid Metal	93 lb
12419-x24	12	24"W x 24"H x 30"D	Solid Plexiglass	89 lb
11890-x36	18	24"W x 36"H x 18"D	Solid Metal	102 lb
11901-x36	18	24"W x 36"H x 18"D	Solid Plexiglass	96 lb
11840-x36	18	24"W x 36"H x 24"D	Solid Metal	114 lb
11900-x36	18	24"W x 36"H x 24"D	Solid Plexiglass	108 lb
11996-x36	18	24"W x 36"H x 30"D	Solid Metal	127 lb
12419-x36	18	24"W x 36"H x 30"D	Solid Plexiglass	121 lb
11890-x48	26	24"W x 48"H x 18"D	Solid Metal	124 lb
11901-x48	26	24"W x 48"H x 18"D	Solid Plexiglass	117 lb
11840-x48	26	24"W x 48"H x 24"D	Solid Metal	138 lb
11900-x48	26	24"W x 48"H x 24"D	Solid Plexiglass	131 lb
11996-x48	26	24"W x 48"H x 30"D	Solid Metal	154 lb
12419-x48	26	24"W x 48"H x 30"D	Solid Plexiglass	147 lb

Note: (x) indicates selectable finish (1)=Gray, (2)=White (7)=Black

Additional mounting rails available

#### Horizontal Wire Management Bar

Part	Description	Color	Shipping Weight
11837-201	Rear Horizontal Wire Management Bar	White	2 lb
11837-701	Rear Horizontal Wire Management Bar	Black	2 lb

#### Fan Kit

Part	Description	Color	Shipping Weight
11842-201	Cube-iT PLUS Fan Kit	White	4 lb
11842-701	Cube-iT PLUS Fan Kit	Black	4 lb
11883-002	Replacement Filters, Box of 6	N/A	1 lb

**Horizontal Power Strips** 

Part	Description	Color	Shipping Weight
11841-x01	Non-Surge Protected Power Strip	White	4 lb
11841-x01	Non-Surge Protected Power Strip	Black	4 lb
11895-x01	Surge Protected Power Strip	White	4 lb
11895-x01	Surge Protected Power Strip	Black	4 lb

#### Light

	Part	Description	Color	Shipping Weight
ı	11855-201	Cube-iT PLUS Light	White	3 lb

10" Deep Shelf

Part	RMU	Description	Load	Color	Shipping Weight
12291-201	2	10" Deep Shelf	40 lb	White	4 lb
12291-701	2	10" Deep Shelf	40 lb	Black	4 lb

#### **Small Peripheral Shelf**

Part	RMU	Description	Load	Color	Shipping Weight
10758-201	2	Small Peripheral Shelf	50 lb	White	5 lb
10758-701	2	Small Peripheral Shelf	50 lb	Black	5 lb



For more information call 800-834-4969 in the U.S. and Canada

or email: techsupport@chatsworth.com