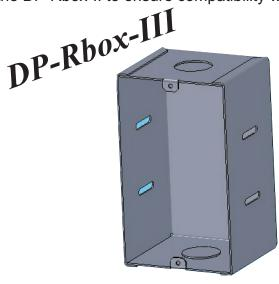


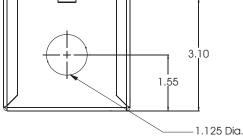
DP-Rbox-III

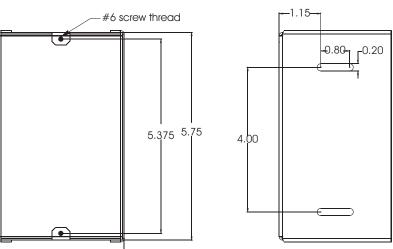
Channel Vision's **DP-Rbox-III** Flush-mount Rough-in Box for DP-Series Door Stations replaces the old model DP-Rbox-II. With slightly smaller outer dimensions, this new box makes it even easier to create great professional installations. The dimensions of the plate mounting holes are the same as the DP-Rbox-II to ensure compatibility with all DP-Series Door Stations.



Features:

- Smaller outer dimensions to make installation easier
- Compatible with all DP Door Stations
- Top and bottom knockouts for wire access
- Side slots allow easy mounting to wall studs





*Specifications:
Finish: White Powder Coat
Wire Knockouts: 2
Mounting Slots: 4

Dimensions: (see drawing, units = inches)

*Specifications subject to change without notice.

■ CHANNEL VISION™

3,50