

# Wiremold

# **ECLIPSE**<sup>™</sup> PN03, PN05, PN10 Series

# Small Nonmetallic Raceway Systems For Communications and Power Applications



Wiremold Eclipse™ PN03, PN05, and PN10 Series Raceways are a family of single compartment raceways designed for communication or power applications. They are ideal for use in classrooms, offices, and hotel applications, or anywhere a small, low profile raceway is needed.

Eclipse PN03, PN05, and PN10 Series Raceways are specifically designed for the workstation. They accept Ortronics® Series II and TracJack® modules, Pass & Seymour® Activate Series inserts, and Wiremold Open System communication modules.



Eclipse PN05L08 shown in a horizontal installation.

# FEATURES & BENEFITS

- Raceway available in three sizes. PN03, PN05, and PN10 sizes provide flexibility for meeting various capacity requirements. Perfect for most small drops and horizontal runs to work stations.
- Durable, flexible co-extruded hinge construction (on latching profiles). Allows for repeated openings and closings while maintaining product integrity and aesthetics.
- Snap-on latching cover. Provides security with access to wiring for changes or additions.
- Three standard colors. Stock colors are ivory, white, and fog white (matches with Ortronics® White). Consult factory for custom colors. Paintable using latex paint.
- 1" [25mm] bend radius compliant fittings. Full capacity, aesthetically pleasing fittings provide 1" [25mm] bend radius.
- Adhesive backing for low-voltage (under 50V) applications. Allows base to be pressed onto surface, speeds installation.
- Lightweight and easy to handle. Saves time and labor costs. Standard 8' [2.44m] lengths can be installed by one person.
- Designed for use with Ortronics® TracJack and Series II modules. A wide variety of media interface inserts to ensure a reliable, cost-effective activation for the most demanding communication system designs.

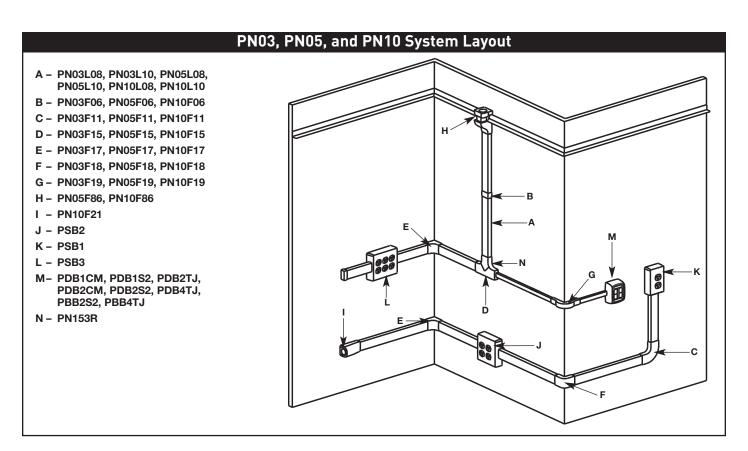
- PSB3 Device Box accommodates wireless. Designed for use with Ortronics® Wi-Jack™ Wireless Access Points.
- Accommodates communication or power wiring. Can be used for communications, computer lines, surveillance systems, fire alarms, outlets, and more.
- Easy to align. All base and fittings have unique alignment guides built in to help avoid unsightly gaps and uneven installations. All fitting covers have 1/4" [6.4mm] overlap to hide uneven cuts of raceway.
- Ceiling fitting slips over suspended ceiling grid. Saves time and labor by eliminating need to cut metal ceiling grid.
- FT-4 Flame Spread Rating. Eclipse™ Raceway meets the definition of "resistant to the spread of fire" in Article 760 of the NEC and is therefore suitable for use with Type NPLF non-power-limited fire alarm cable and Type FPL power-limited fire alarm cable.
- Datacom connectivity options. Accepts industry standard and proprietary devices from a wide range of manufacturers to provide a seamless and aesthetically pleasing communications interface at the point of use.
- UL and cUL Listed component raceways. File E90378 Guide RJTX, Fittings: File E90377 Guide RJYT. Meets Article 386 of NEC and meets Section 12-600 of CEC.
- Ratings: 600VAC, FT-4 Rated for Canada



Eclipse PN05L08 shown in typical vertical installations.







Catalog No./Item	Description/Specific		way Profilo	
PN03L08* PN03L10** PN05L08*	One-Piece Raceway	- Co-extrud	led hinged, on	e-piece racewa
PN05L10**		Cat No.	Α	В
PN10L08*		PN03L08		13/16" [20.6mm
PN10L10** A		PN03L10		13/16" [20.6mm
	<u> </u>	PN05L08		1 1/8" [29mm
	<b>-</b>	PN05L10		1 1/8" [29mm
	B			1 11/16" [43mm
		PN10L10	13/16" [20.6mm]	1 11/16" [43mm

<sup>\*</sup> Add -"WH" suffix for White finish, -"FW" for Fog White finish or -"V" for Ivory finish.

<sup>\*\* 10&#</sup>x27; [3.05m] lengths available in Fog White finish only.

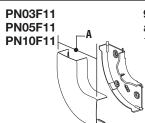
# PN03, PN05, and PN10 Surface Nonmetallic Raceway Fittings

#### Catalog No./Item **Description/Specifications**

# PN03F06 PN05F06 PN10F06

Cover Clip - Covers seam where two lengths of PN03, PN05, or PN10 Series Raceway meet.

Cat No.	Α				
PN03F06 PN05F06	1"	[25mm] [25mm]			
PN10F06	1"	[25mm]			

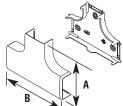


90° Flat Elbow - Makes right angle turns on same surface. 1" [25mm] bend radius.

Cat No.	Α				
PN03F11	2 11/16"	[68mm]			
PN05F11	2 15/16"	[75mm]			
PN10F11	3 11/16"	[94mm]			



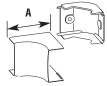
Tee - Branches raceway at right angles on the same surface. 1" [25mm] bend radius.



Cat No.	A	D
PN03F15	2 11/16" [68mm]	4 5/16" [110mm]
PN05F15	2 15/16" [75mm]	4 3/4" [121mm]
PN10F15	3 11/16" [94mm]	5 5/16" [135mm]

# PN03F17 PN05F17 PN10F17

Internal Elbow - Makes right angle turns around internal corners. 1" [25mm] bend radius.



# PN03F18 PN05F18 PN10F18

External Elbow - Makes right angle turns around external corners.

Cat No.		Α
PN03F18	1 5/8"	[41mm]
PN05F18	1 5/8"	[41mm]
PN10F18	1 5/8"	[41mm]
	•	

# Catalog No./Item

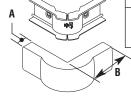
# PN03F19 PN05F19

PN10F19

90° External Elbow - Makes right

**Description/Specifications** 

angle turns around external corners. 1" [25mm] bend radius.

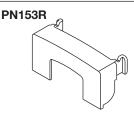


PN03F19         15/16" [23.8mm]         3 1/8" [79mm]           PN05F19         1 3/16" [30mm]         3 1/8" [79mm]
<b>PN10F19</b> 1 3/16" [30mm] 3 3/8" [116m



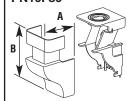
Blank End Fitting - Closes off open end of raceway.

Cat No.	Α				
PN03F20 PN05F20	11/16" 11/16"	[17.5mm] [17.5mm]			
PN10F20	11/16"	[17.5mm]			



Reducer Adapter - Connects PN03 or PN05 Series Raceway to PN10 Series Raceway. Use with a PN10F15 Tee Fitting.

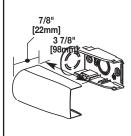
# PN05F86 PN10F86



**Drop Ceiling Connector -**Connects cables from ceiling into PN03, PN05 or PN10 Series Raceway. Includes PN153R Reducer Adapter for use with PN03 Series Raceway.

Cat No.	Α	В
	1 5/16" [33mm] 2 1/2" [64mm]	

# PN10F21



**Entrance End fitting** – Connects 1/2" and 3/4" trade size conduit or armored cable with PN03, PN05 and PN10 Series Raceway. Includes PN153R Reducer Adapter for use with PN03 and PN05 Series Raceway.

NOTE: Add -"WH" suffix for White finish, -"FW" for Fog White finish or -"V" for Ivory finish.

# PN03, PN05, and PN10 Series Device Boxes Catalog No./Item Catalog No./Item **Description/Specifications** PSB3 PSB1 One-Gang Power Box - Accepts 4 3/4" [121mm] all standard single-gang NEMA face-plates. Concentric twist-outs on all four sides for PN03, PN05, and PN10 Series Raceway. 1 3/4" [44mm] [76mm] PSB2 Two-Gang Device Box - Accepts all standard two-gang NEMA faceplates. Concentric twist-outs on all four sides for PN03, PN05, 4 3/4" and PN10 Series Raceway. [121mm] 1 3/4" [124mm] [44mm]

NOTE: Add -"WH" suffix for White finish, -"FW" for Fog White finish or -"V" for Ivory finish.

**Description/Specifications** 

all standard three-gang NEMA

on all four sides for PN03, F [121mm] and PN10 Series Raceway.

1 3/4"

[44mm]

[178mm]

faceplates. Concentric twist-outs

on all four sides for PN03, PN05,

Designed for use with Ortronics® Wi-Jack™ Wireless Access Point.

Three-Gang Device Box - Accepts

# **Communication Boxes**

# Catalog No./Item

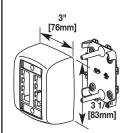
# **Description/Specifications**

## PBB2S2



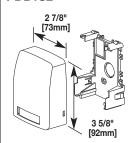
Bezel Box – Surface mount box for use with Eclipse Series Raceway or standalone application. Accepts two front-loaded outward facing devices including Ortronics® Series II devices

# PBB4TJ



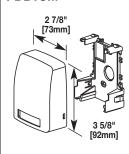
**Bezel Box** – Surface mount box for use with Eclipse Series Raceway or standalone application. Accepts four front-loaded outward facing devices including Ortronics® TracJack devices.

### PDB1S2



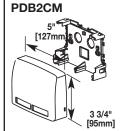
Small Data Box – Surface mount box for use with Eclipse Series Raceway or standalone application. Accepts one front-loaded downward facing device including Ortronics® Series II devices.

## PDB1CM



Small Data Box – Surface mount box for use with Eclipse Series Raceway or standalone application. Accepts one front-loaded downward facing device including Pass & Seymour® Activate Series inserts and Wiremold Open System communication modules.

# Catalog No./Item

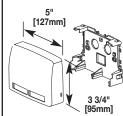


Large Data Box – Surface mount box for use with Eclipse Series Raceway or standalone application. Accepts two front-loaded downward facing devices including Pass & Seymour® Activate Series inserts andWiremold Open System

**Description/Specifications** 

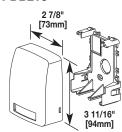
communication modules.

# PDB2S2



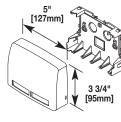
Large Data Box – Surface mount box for use with Eclipse Series Raceway or standalone application. Accepts two front-loaded downward facing devices including Ortronics® Series II devices.

### PDB2TJ



Small Data Box – Surface mount box for use with Eclipse Series Raceway or standalone application. Accepts two front-loaded downward facing devices including Ortronics® TracJack devices.

# PDB4TJ



Large Data Box – Surface mount box for use with Eclipse Series Raceway or standalone application. Accepts four front-loaded downward facing devices including Ortronics® TracJack devices.

NOTE: Add -"WH" suffix for White finish, -"FW" for Fog White finish or -"V" for Ivory finish.

Raceway Wire Fill Capacities for Communications									
	CABLE/WIRE SIZE	O.D. Inches [mm]		PN03L 20%* 40%**		PN05L 20%* 40%**		PN 20%*	10L 40%**
UNSHIELDED TWISTED PAIR	4-pair, 24 AWG Cat 3 4-pair, 24 AWG Cat. 5e 4-pair, 24 AWG Cat. 6 4-pair, 24 AWG Cat. 6a	0.190 0.210 0.250 0.351	[4.8] [5.3] [6.3] [9.0]	1 1 0 0	3 2 1 0	3 2 1 0	6 5 3 1	6 5 4 2	13 11 8 4
TELEPHONE	2-pair, 24 AWG 3-pair, 24 AWG 4-pair, 24 AWG 25-pair, 24 AWG	0.140 0.150 0.190 0.410	[3.6] [3.8] [4.8] [10.4]	2 2 1 0	5 4 3 0	5 4 3 0	11 9 6 1	12 11 6 1	25 22 13 3
COAXIAL	RG58/U RG59/U RG62/U RG6/U	0.195 0.242 0.242 0.270	[5.0] [6.1] [6.1] [6.9]	1 0 0 0	2 1 1	2 1 1 1	5 3 3 3	6 4 4 3	13 8 8 6
TWINAXIAL	100 Ohm	0.330	[8.4]	0	1	1	2	2	4
SHIELDED TWISTED PAIR	TYPE 1 TYPE 2 TYPE 3	0.390 0.465 0.245	[9.9] [11.8] [6.2]	0 0 0	0 0 1	0 0 1	1 1 3	1 1 4	3 2 8
FIBER	Mini Zip Cord Zip Cord Round 4 Strand Fiber Round 6 Strand Fiber	0.079 x 0.157 0.118 x 0.236 0.187 0.256	[2 x 4] [3 x 6] [4.8] [6.5]	3 1 1 0	7 3 3 1	7 3 3 1	14 6 6 3	15 7 7 3	31 14 14 7

<sup>\* 20%</sup> cable fill is calculated to approximate reduction in cable capacity due to connectors mounted within raceway and fittings that may restrict cross sectional area. \*\* 40% cable fill is the maximum designed cable fill based on a proposed revision to TIA/EIA 569-A.

Raceway Wire Fill Capacities for Power								
WIRE SIZE		D.	NUMBER OF CONDUCTORS					
THHN/THWN	Inches	[mm]	PN03	PN05	PN10			
14 AWG	0.111	[2.8]	8	16	22			
12 AWG	0.130	[3.3]	7	14	20			
10 AWG	0.164	[4.2]	0	0	19			

# NOTES

# **DATACOM CONNECTIVITY OPTIONS**

Now you have a wide range of options for providing datacom connectivity into Wiremold/Legrand Pathways. They are:

- Ortronics® TracJack® and Series II Modular Connectivity Solutions
- Pass & Seymour Activate<sup>™</sup> Modular Inserts
- Open System Communication Modules

# Ortronics® Connectivity

# TracJack® Individual Jack System

- Front-loading, snap-in design supports future moves adds and changes
- Inserts for voice, data, audio, and video
- Available Category 3, 5e, 6, USOC 6-position, and other media
- Flat or angled 45° exit configurations
- Choice of 13 colors and color matched to Wiremold Systems
- Universal T568A/B wiring format

# Series II Front-Loading, Module System

- Module design features easy snap-in front-loading design
- Linear 110 punch down format for easy termination
- Inserts for voice, data, audio, and video
- Available Category 3, 5e, 6, USOC 6-position, and other media
- Available in flat or angled 45° exit configurations
- Color matched to Wiremold Systems

For detailed product selection refer to the Ortronics Catalog or visit www.ortronics.com.

# Pass & Seymour Legrand Network Wiring

# **Activate™ Series Front-Loading Inserts**

- Modular inserts for voice, data, audio and video applications
- Front-load, snap-in design
- Color and texture matched to Wiremold Systems
- Available Category 3, 5e, 6, as well as 6-position USOC
- Universal T568A/B wiring format

For detailed product selection refer to the Pass & Seymour Network Wiring Catalog or visit www.passandseymour.com.

# **Open Connectivity Solutions**

# **Wiremold Open System Communications Modules**

- Accommodate a wide range of manufacturers' communications outlets including keystone jacks, as well as proprietary solutions from Avaya (Systimax) and NORDX
- Modules insert into a wide range of Wiremold Systems
- Pre-punched faceplates accept common communication devices

NOTE: For more information on integrating connectivity into Wiremold Cable Management Systems contact the Wiremold Applications Engineering Team or your local Wiremold Sales Representative.



### Wiremold/Legrand

U.S. and International:

60 Woodlawn Street • West Hartford, CT 06110

1-800-621-0049 • FAX 860-232-2062 • Outside U.S. 860-233-6251 Canada:

570 Applewood Crescent • Vaughan, Ontario L4K 4B4 1-800-723-5175 • FAX 905-738-9721



