

Cablofil achieves a new standard in wall brackets. The new FASU is a stronger, longer wall bracket that will now hold from 16" to 24" wide tray. It is also great for narrower width tray in multiple runs. And, like the original FASU, it will secure Cablofil wire cable tray without any additional hardware – the only tool you need is a screwdriver. FASU can be bolted directly to any wall, attached to channel framing or for tiered installations, the new FASU mounts directly to Cablofil's new EDF rail.

Finishes: PG=Pre-Galvanized GC=Hot Dipped Galvanized 316L=Stainless Steel 316L BL=Black Painted PE=Custom Painted



INNOVATORS IN CABLE MANAGEMENT

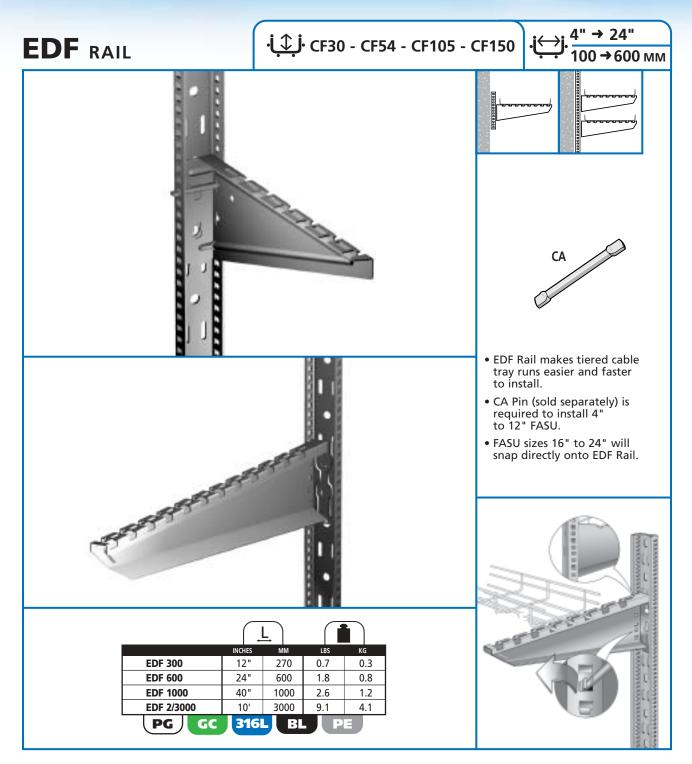
CORPORATE OFFICES

8319 State Route 4 Mascoutah, IL 62258 USA Phone: 618-566-3230 800-658-4641 Fax: 618-566-3250 www.cablofil.com

EZ•31•03•04

EDF speeds Railinstall time





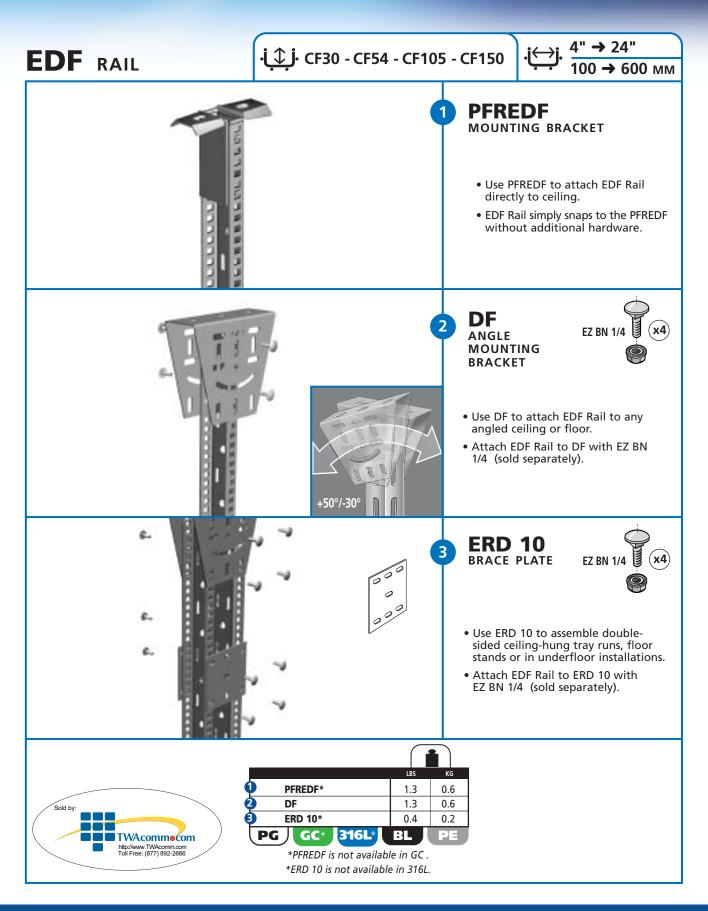
Speed installations of tiered cable tray runs with the new EDF rail from Cablofil. The FASU Bracket (4" to 12") requires a CA pin for attachment. The new FASU Bracket (16" to 24") snaps directly onto the EDF Rail for a secure and fast installation. A complete line of supports and braces makes EDF Rail the support of choice for any installation.

Finishes: PG=Pre-Galvanized GC=Hot Dipped Galvanized 316L=Stainless Steel 316L BL=Black Painted PE=Custom Painted

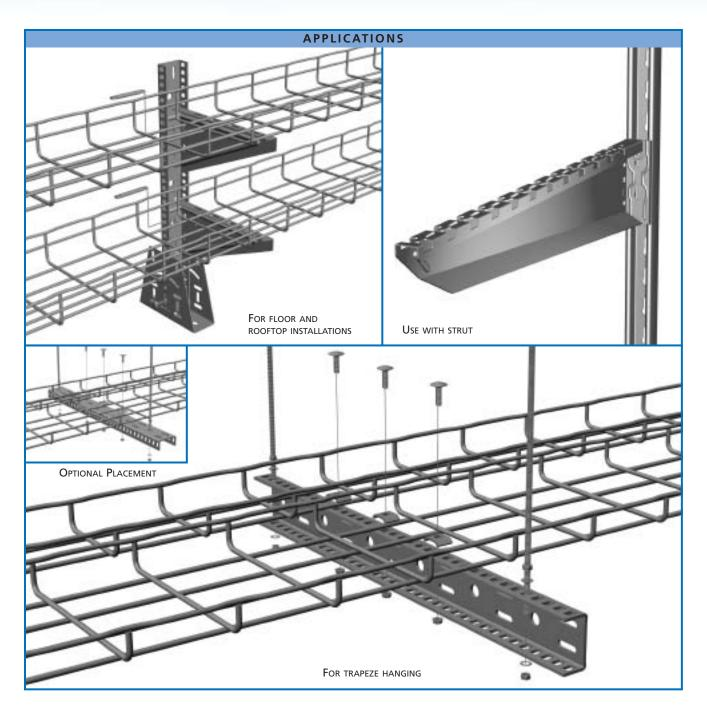
EDF Rail Accessories

CABLOFIL

INNOVATORS IN CABLE MANAGEMENT







EDF Rail was designed specifically to reduce labor costs in tiered installations. It can be mounted to strut walls, used in underfloor installations and trapeze or ceiling-hung configurations.