

Wireless network antennas typically perform best in open environments with the least amount of obstructions possible. Performance may be significantly impaired if antennas are mounted near metal surfaces, concrete walls, or other high-density materials. To meet the challenge of these and other severe environments, ZyXEL offers performance-enhancing antennas for its ZyAIR family of wireless modems.

ZyAIR's extended reach antennas allow users to get the best wireless performance out of the most difficult environments. With ZyAIR antennas, customers will enjoy greater reach and better transmission quality for their wireless networks.

The ZyAIR family includes multiple antenna options to satisfy a wide range of wireless connectivity needs. The antenna family includes:

# ZyAIR EXT-104

Indoor 4dBi Omnidirectional Ceiling Antenna

### ZyAIR EXT-105

Indoor 5dBi Omnidirectional Desktop Antenna

## ZyAIR EXT-106

Indoor 6dBi Directional Patch Antenna





## <u>Higher Performance Antennas for Multiple Applica</u>

Integrated wireless products such as the ZyAIR B-1000 Access Point, B-2000 Gateway and B-300 PCI Card offer detachable factory antennas which can be replaced with higher performance ZyAIR antennas. Other products, such as ZyXEI's Prestige 650HW and the ZyWALL 10W are wireless-ready, which means that they gain wireless functionality through the insertion of a wireless PC card. For improved antenna performance with wireless-ready devices, ZyXEL offers the ZyAIR B-101 PC card. The B-101 has a MMCX connector which can attach to an external ZyAIR antenna by using a standard MMCX to SMA connector cable. If the user's work area is obstructed, the external antenna can be raised to improve reception and link quality. Installation instructions for both types of devices are shown below.

#### I. To Replace Detachable Antennas from Integrated Wireless Devices

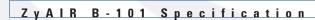
(eg. The ZyAIR B-1000, ZyAIR B-2000 and ZyAIR B-300)

Sometimes the work environment requires more powerful antennas than those supplied by the factory. If wireless coverage or reach distance is less than satisfactory, high gain or directional antennas can be installed to provide better performance for all wireless applications.

#### **Installation Steps**

- 1. Detach the factory antennas from the SMA connectors on the wireless device.
- 2. Screw the performance-enhancing antennas into the SMA connectors.
- 3. Place the antenna in the desired position.





#### ZyAIR B-101 Wireless LAN PC card with Detachable Antenna

### Feature

TWAcommecom http://www.TWAcomm.com Toll Free: (877) 892-2666

- Wire-free access to networked resources from anywhere.
- Detachable antenna design allows user to change to high gain antenna for different applications.
- Delivers data rates up to 11Mbps.
- Uses 2.4GHz frequency band, which complies with worldwide requirements.
- Ensures great security by providing the Wired Equivalent Privacy (WEP) defined in the IEEE 802.11b standard.
- Supports most popular operating systems: Windows 98/ME/2000/XP.



Step 3

desired position.

Extend Your ZyAI

#### tions

#### II. To Enhance Antenna Performance of Laptop Computers and Other Wireless-Ready Devices

(e.g. ZyXEL Prestige 650HW and the ZyWALL 10W)

Laptop computers and other wireless-ready devices with standard PC card (PCMCIA) slots gain wireless functionality when PC cards are inserted. Unfortunately, many of these devices can't be placed clear of obstructions because they need to be connected to a nearby power supply or simply because moving the device is not feasible. For these scenarios, external antennas with long cables can be used to extend the signals. Even when there are no obstructions, the application may simply require a more powerful directional antenna than is found with a typical PC card.

ZyXEL's ZyAIR B-101 wireless LAN PC card offers users the convenience of a PC Card solution, and the versatility to accept more powerful antennas. The ZyAIR B-101 features a detachable antenna which can be replaced with a more powerful ZyAIR antenna.

#### **Installation Steps**

- 1. Insert the reverse SMA end of the transfer cable connector (C2) into the SMA straight plug connector (A1) on the antenna.
- 2. Detach the factory default antenna from the B-101.
- 3. Insert the MMCX end of the transfer cable connector (C1) into the MMCX external antenna connector (P1) on the PC card.
- 4. Insert the PC card into the wireless ready slot of the PC or wireless device.
- 5. Place the antenna in the desired position.



Allow the antenna cable to bend naturally. It is recommended that you place the antenna no more than one meter from the PC card to avoid excessive strain on the cable and connector.

#### **Specification**

- IEEE 802.11b WLAN Standard
- Detachable Patch Antenna
- Data Rate: 11Mbps / 5.5Mbps / 2Mbps / 1Mbps
- Output Power: 15 dBm (typical)
- Device Drivers: Support Windows 98/ME/2000/XP
- Coverage area:

Indoor: 50M @ 11Mbps/80M @ 5.5Mbps or lower

Outdoor: 200M @ 11Mbps/300M @ 5.5Mbps or lower

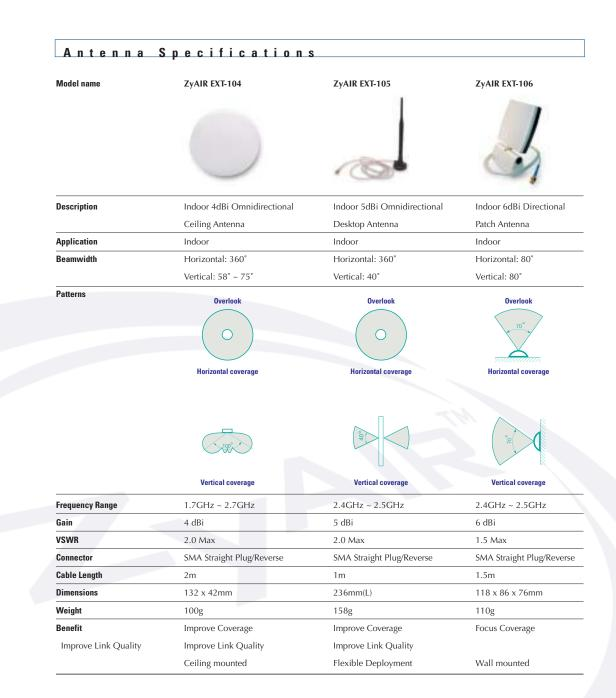
#### Accessory

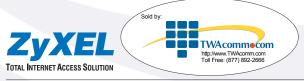
MMCX to SMA converter cable





**Extend Your ZyAIR** 





# **Corporate Headquarters** ZyXEL Communications Co. Tel: +886-3-578-3942 Fax: +886-3-578-2439 Email: sales@zyxel.com.tw http://www.zyxel.com http://www.zyxel.com.tw

North America ZyXEL Communications Inc. Tel: +1-714-632-0882 Fax: +1-714-632-0858 Email: sales@zyxel.com http://www.zyxel.com

Germany ZyXEL Deutschland GmbH. Tel: +49 2405 6909 0 Fax: +49 2405 6909 99 Email: sales@zyxel.de http://www.zyxel.de

Denmark ZyXEL Communications A/S Tel: +45 39 55 07 00 Fax: +45 39 55 07 07 Email: sales@zyxel.dk http://www.zyxel.dk

Norway **ZyXEL Communications A/S** Tel: +47 22 80 61 80 Fax: +47 22 80 61 81 Email: sales@zyxel.no http://www.zyxel.no

Sweden ZyXEL Communications A/S Tel: +46 (0) 31 744 3810 Fax: +46 (0) 31 744 3811 Email: sales@zyxel.se http://www.zyxel.se

Zynds FC (E

Copyright® 2003 ZyXEL Communications Corporation. All rights reserved. ZyXEL logo, ZyNOS are registered trademark of ZyXEL Communications Co. Other trademarks and service names referenced are properties of their respective holders. All specifications are subject to change without notice.

65-100-001005